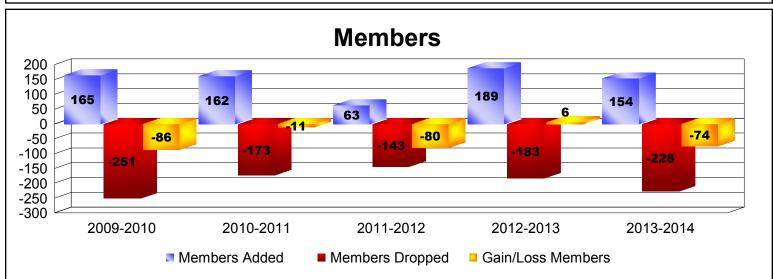
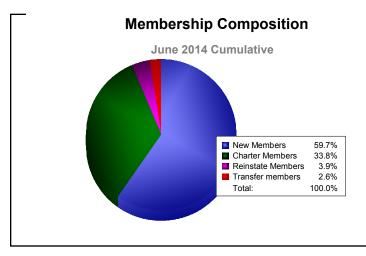
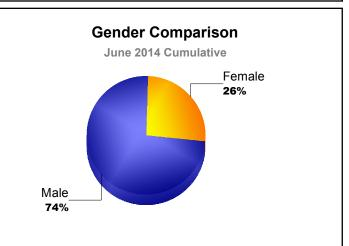
## District 31 F

Year	New Clubs	Dropped Clubs	Gain/ Loss Clubs	New Members	Charter Members	Reinstate Members	Transfer Members	Total Member Added	Total Members Dropped	Gain/ Loss Members
2009-2010	1	-7	-6	121	32	5	7	165	-251	-86
2010-2011	1	-2	-1	126	26	7	3	162	-173	-11
2011-2012	0	-1	-1	53	0	5	5	63	-143	-80
2012-2013	1	-4	-3	119	56	7	7	189	-183	6
2013-2014	1	-1	0	92	52	6	4	154	-228	-74
Average	1	-3	-2	102	33	6	5	147	-196	-49
$ \begin{array}{cccccccccccccccccccccccccccccccccccc$										
-7	2009-2010		2010-2011		2011-2012		2012-2013		2013-2014	
				New Clubs		Clubs Gain/Loss Clubs		bs		







MBR0065